

ROITHNER LASERTECHNIK GMBH

WIEDNER HAUPTSTRASSE 76 **1040 VIENNA AUSTRIA** TEL. +43 I 586 52 43 -0, FAX. -44, OFFICE@ROITHNER-LASER.COM



SMC970



TECHNICAL DATA

Violet LED, SMD

GaAs

SMC970 are GaAs LEDs mounted on a ceramic SMD package and sealed with silicone or epoxy resin for damp proof. On forward bias, it emits a radiation of typical 4 mW at a peak wavelength of 970 nm.

Specifications

Structure: GaAs

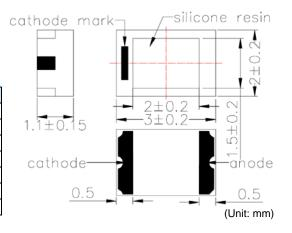
Peak Wavelength: typ. 970 nm Optical Output Power: typ. 4 mW

Package: Ceramic SMD, silicone / epoxy resin

Absolute Maximum Ratings (T_a=25°C)

Item	Symbol	Value	Unit
Power Dissipation	P_{D}	140	mW
Forward Current	I _F	100	mΑ
Pulse Forward Current *1	I_{FP}	500	mΑ
Reverse Voltage	V_R	5	V
Operating Temperature	T_{opr}	-20 +80	°C
Storage Temperature	T_{stg}	-30 +80	°C
Soldering Temperature *	T_{sol}	240	°C

 $^{^{*1}}$ duty = 1%, pulse width = 10 μ s



Electro-Optical Characteristics

Item	Symbol	Condition	Min.	Тур.	Max.	Unit
Forward Voltage	V_{F}	$I_F = 50 \text{ mA}$	-	1.30	1.45	V
Reverse Current	I _R	$V_R = 5 V$	-	-	10	μA
Total Radiated Power	Po	$I_F = 50 \text{ mA}$	2.0	4.0	-	mW
Radiation Intensity	Ι _Ε	$I_F = 50 \text{ mA}$	-	1.5	-	mW/sr
Peak Wavelength	λ_{P}	$I_F = 50 \text{ mA}$	960	970	980	nm
Half Width	Δλ	$I_F = 50 \text{ mA}$	-	50	-	nm
Viewing Half Angle	Θ _{1/2}	$I_F = 50 \text{ mA}$	-	±55	-	deg.
Rise Time	t _r	$I_F = 50 \text{ mA}$	-	1000	-	ns
Fall Time	t _f	$I_F = 50 \text{ mA}$	-	500	-	ns

Radiation Intensity is measured by Tektronix J-6512 Total Radiated Power is measured by Photodyne #500

Notes

- Do not view directly into the emitting area of the LED during operation!
- The above specifications are for reference purpose only and subjected to change without prior notice.

^{*2} must be completed within 5 seconds

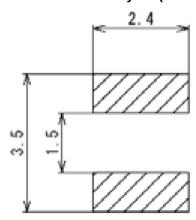


ROITHNER LASERTECHNIK GIRDH

1040 VIENNA TEL. +43 I 586 52 43 -0, FAX. -44, OFFICE@ROITHNER-LASER.COM



Recommended Land Layout (Unit: mm)

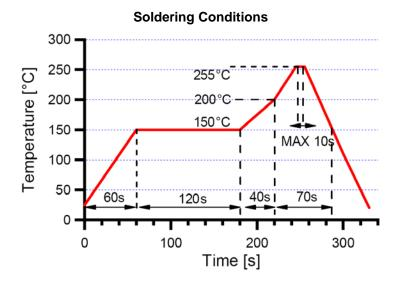


1. Soldering Conditions

DO NOT apply any stress to the lead particularly when heat.

WIEDNER HAUPTSTRASSE 76

- After soldering the LEDs should be protected from mechanical shock or vibration until the LEDs return to room temperature.
- When it is necessary to clamp the LEDs to prevent soldering failure, it is important to minimize the mechanical stress on the LEDs.



2. Static Electricity

- The LEDs are very sensitive to Static Electricity and surge voltage. So it is recommended that a wrist band or an anti-electrostatic glove be used when handling the LEDs.
- All devices, equipment and machinery must be grounded properly. It is recommended that precautions should be taken against surge voltage to the equipment that mounts the LEDs.

